### Volunteer Income Tax Assistance (VITA) 2018 Tax Year - Georgia Form 500 with Form 1040NR-EZ

Controller's Office

**International Student and Scholar Services** 



#### **Disclosure**

The Volunteer Income Tax Assistance (VITA) Program is administered by the US Internal Revenue Service (IRS). The Emory VITA volunteers have received certification from the IRS regarding tax matters relating to foreign nationals who are classified as nonresident aliens under US tax law.

Every effort has been made to ensure US and Georgia State tax technical accuracy of the presentation material. Please note, however, that both Emory University and the VITA volunteers bear no responsibility or liability for technical mistakes or omissions regarding the presentation, materials & handouts provided, or the preparation and filing of individual US federal and/or Georgia income tax returns.

US and Georgia State tax law can be complicated and the consequences of the law will depend upon individual facts and circumstances. The advice of a knowledgeable tax professional should be obtained if any matters create uncertainty regarding the preparation and filing of US federal and/or Georgia income tax returns.



### Preparation of Georgia Form 500 Topics Covered

- Focus & Prerequisite relating to these Guidance Notes
- Brief Tax Law Overview
- IRS Form 8843 (Statement for Exempt Individuals)
- Overview of Georgia Income Tax Rules
- Guidance Notes Preparation Example Georgia Form 500

### Introduction

#### **PLEASE NOTE -** These Preparation Guidelines Are For:

- Nonresident aliens of the US
- Students and scholars who are filing US Federal Form 1040NR-EZ, and have prepared their Form 1040NR-EZ using Sprintax

#### These Preparation Guidelines **ARE NOT FOR**:

- Individuals who are filing US Federal Form 1040NR, or
- Individuals who have not yet prepared their federal tax return
   Tax Year 2018
- Resident aliens who file a resident alien federal tax return (Form 1040)
- \*\* Guidance for completion of the Georgia Form 500 for individuals who prepare and file US Federal Form 1040NR will be posted to the ISSS webpage\*\*\*

### Tax Law Overview

#### **Overview:**

- US tax law requires ALL nonresidents file US federal and state income tax returns if they have any U.S. source income
- The terms of students' and scholars' visas require them to be in compliance with ALL laws of the US including income tax filing!
- The US Citizenship and Immigration Services (USCIS) will consult the US Internal Revenue Service (IRS) for permanent residence status filings: "Did this nonimmigrant always file his/her tax return/report?"
- Any tax treaty benefits are not officially claimed until the federal and state tax returns are filed!

### IRS Form 8843

- Mandatory filing for all F and J nonresidents in exempt status
  - Even if you have no income!
  - All others DO NOT have to complete
- Establishes you and/or your dependents (F-2 or J-2) are nonresident aliens who are exempt from counting days towards tax residency
- Sprintax software will prepare the form for you and your dependents
  - If you have no income, mail the form to IRS in Austin, TX
  - If you are filing an Income Tax Return, send in with return
- If you have no income, you do not need a Social Security Number ("SSN") or ITIN to file Form 8843
- NOTE: You are not able to e-file your returns!!

The following information is provided as an aide to Emory University nonresident alien students, scholars, and others who have prepared their 2018 US Federal Income Tax Return, Form 1040NR-EZ (U.S. Nonresident Alien Income Tax Return) using the Sprintax software and who need to prepare and file a 2018 Georgia Income Tax Return (Georgia Form 500) and have elected to not use Sprintax to prepare.

Note: You are not able to efile your 1040NR-EZ or Georgia Form 500

### Introduction – Georgia Form 500

#### **IMPORTANT GENERAL POINTS TO REMEMBER:**

- If you file a Federal nonresident income tax return (either Form 1040NR-EZ or 1040NR) — you must file a Georgia Form 500 and NOT Georgia 500EZ!
- If filing a nonresident federal income tax return, then you must file as a nonresident of Georgia
- If you filed single on federal, file single for state
- If preparing the Georgia Form 500 manually, use black or blue ink to complete the tax return
- Do not enter cents; use whole dollar amounts
- Sprintax will prepare your Georgia return for a small fee. This fee is not paid by **Emory**

# Case Study Example Forms

### Case Study

#### **John Smith**

- Student, F-1 Visa
- Arrived in US on August 1, 2015
- Wife Jane Smith, F-2 Visa; has no US income
- 2018 Income:
  - ✓ Form W-2 Compensation \$6,000
  - ✓ Form 1042-S Compensation \$5,000 (Income Code 20)
  - ✓ Form 1042-S Scholarship \$4,000 (Income Code 16)
- 2018 Deductions \$190 of Georgia State Income Tax Paid

# Case Study

98-7654321  C Employer's name, address, and ZIP code Hometown University 123 Home Avenue Towncenter, GA 33333  C Social security wages  Medicare wages and tips  Medicare wages and tips  Medicare tax withheld  Towncenter, GA 3000.00  S Social security wages  Medicare wages and tips  Medicare tax withheld  Towncenter, GA 3000.00  S Medicare wages and tips  Medicare tax withheld  Towncenter, GA 3000.00  Medicare tax withheld  Towncenter, GA 3000.0	55555	Void	a Employee's social security number 123-45-6789							
c Employer's name, address, and ZIP code Hometown University 123 Home Avenue Towncenter, GA 33333  7 Social security tips  8 Allocated tips  d Control number  9 Verification code 10 Dependent care benefits  e Employee's first name and initial John Q  123 Home Avenue Towncenter, GA 33333  14 Other  15 State Employee's address and ZIP code  16 State wages, tips, etc.  17 State Income tax  18 Local wages, tips, etc.  19 Local income tax  20 Local income tax  21 Local income tax  22 Local income tax  23 Local income tax  24 Local income tax  25 Local income tax  26 Local income tax  27 Local income tax  28 Local wages, tips, etc.  28 Local wages, tips, etc.  29 Local income tax  20 Local income ta	b Employer identification number (EIN)					ld				
Hometown University 123 Home Avenue Towncenter, GA 33333  7 Social security tips 8 Allocated tips  d Control number 9 Verification code 10 Dependent care benefits  e Employee's first name and initial John Q Smith  123 Home Avenue Towncenter, GA 33333  14 Other  15 State Employee's address and ZIP code  16 State wages tips, etc. 17 State Income tax 18 Local wages, tips, etc. 19 Local income tax 20 Local  19 Local income tax 20 Local  10 Dependent care benefits  11 Nonqualified plans 12a See instructions for box 13 Statutory Plant sick pary 14 Other 15 State Employee's address and ZIP code										
123 Home Avenue Towncenter, GA 33333  7 Social security tips 8 Allocated tips  6 Medicare tax withheld  7 Social security tips 8 Allocated tips  8 Allocated tips  9 Verification code 10 Dependent care benefits  123 Home Avenue Smith  123 Home Avenue Towncenter, GA 33333  14 Other  15 State Employee's address and ZIP code  16 State wages and tips 6 Medicare tax withheld  17 Social security tips 8 Allocated tips 12 See instructions for box 6 Patienent Third-party sick pay 12 Statutory Patienent Third-party sick pay 13 Statutory Patienent Third-party sick pay 14 Other			ZIP code		3 Social security wages 4 Social security tax withheld	d				
Towncenter, GA 33333  7 Social security tips  8 Allocated tips  10 Dependent care benefits  e Employee's first name and initial John Q  Smith  13 Statutory Retirement Third-party sick pay plan sick pay plan sick pay  Towncenter, GA 33333  14 Other  15 State Employee's address and ZIP code  16 State wages, tips, etc.  17 State In prome tax  18 Local wages, tips, etc.  19 Local income tax  20 Local income tax		•								
d Control number  e Employee's first name and initial John Q  12a See Instructions for box Smith  13 Statutory employee Plans Towncenter, GA 33333  14 Other  1 Employee's address and ZIP code  15 State Employer's state ID number  16 State wages, tips, etc.  17 State Income tax  18 Local wages, tips, etc.  19 Verification code  10 Dependent care benefits  11a Nonqualified plans  12a See Instructions for box Batterment Inird-party plan sick pay Batterme	123 Home	Avenue			5 Medicare wages and tips 6 Medicare tax withheld					
e Employee's first name and initial John Q Smith  13 Statutory employee Palm Sick pay plan Sick pay	Towncente	er, GA 33333		7 Social security tips 8 Allocated tips						
John Q Smith  123 Home Avenue Towncenter, GA 33333  14 Other  12b  12c  12d  12d  15 State Employee's address and ZIP code  15 State Employeer's state ID number  16 State wages, tips, etc.  17 State Income tax  18 Local wages, tips, etc.  19 Local income tax  20 Local income tax	d Control number				9 Verification code 10 Dependent care benefits					
123 Home Avenue Towncenter, GA 33333  14 Other  12c  12d  12d  15 State Employee's address and ZIP code  16 State wages, tips, etc.  17 State Income tax  18 Local wages, tips, etc.  19 Local income tax  20 Local income tax  21 Local income tax  22 Local income tax  23 Local income tax  24 Local income tax  25 Local income tax  26 Local income tax  27 Local income tax  28 Local wages, tips, etc.  19 Local income tax  20 Local income tax  20 Local income tax				C .	2					
1 Employee's address and ZIP code  15 State Employer's state ID number  16 State wages, tips, etc.  17 State Income tax  18 Local wages, tips, etc.  19 Local income tax  20 Local income tax	120 1101110	11.01100			employée plan sick pay					
f Employee's address and ZIP code  15 State Employer's state ID number	Towncente	i, GA 33333			C 0 0					
15 State Employer's state ID number   16 State wages, tips, etc.   17 State income tax   18 Local wages, tips, etc.   19 Local income tax   20 Local wages, tips, etc.   19 Local income tax   20 Local wages, tips, etc.   19 Local income tax   20 Local wages, tips, etc.   19 Local income tax   20 Local wages, tips, etc.   19 Local wages,					C 8					
				47 Ctata incom	mo toy 40 Landauren tina eta 40 Landinarra tan 400 Landi	ra.				
	2 10 7 23	1				ity name				

W-2 Wage and Tax Statement

5078

Department of the Treasury—Internal Revenue Service

For Privacy Act and Paperwork Reduction

Act Notice, see the separate instructions.

Copy A For Social Security Administration — Send this entire page with Form W-3 to the Social Security Administration; photocopies are **not** acceptable.

Cat. No. 10134D

Tax Year 2018 11

#### Slide 11

could not figure out how to place the same numbers as the last slide Medina, Mirian, 2/8/2019 MM1


# Case Study

1042-S   Foreign Person's U.S. Source Income S					ubje	t to Withholdi	ng g	1	R	OME	No.	1545-0096			
Departmen	t of the Treasury venue Service	► Go to w	vw.irs.go	v/Form		tructions FORM IDE		AMENDED	a largeran	DMENT N	10.			y A for enue Service	
1 Income	2 Gross income	3 Chapte	3 Chapter indicator. Enter "3" or "4" 3				13e	Recipient's U.S. TI		13f Ch	. 3 status	16	16		
code		3a Exempt	ion code	04	1a Exemption	code 16		123-45-6	789		13g Ch	. 4 status	code		Т
16	4000	Bb Tax rate	0.	. 00	1b Tax rate	0.00	13h	Recipient's GIIN	13i			tax identifi	cation	13j LOB co	de
5 Withholding allowance 0								number,	ff any						
6 Net inco	ome						1								
7a Federa	al tax withheld					0	13k	Recipient's accour	t number						_
7b Check	if federal tax with	hheld was not	deposite	d with th	ne IRS becaus	se 🖂				22222	222				
	w procedures wer					Ц	131	Recipient's date of	birth (YYY	YMMDD	)				_
8 Tax with	held by other ag	ents				0	1	9900101						1	
	held tax repaid to re	11-11-1-11-1	nt to adjust	ment pro	cedures (see in	nstructions)	L	0.000 in 120 may 00 mg 10 mg 10							
(						)	14a	Primary Withholding	Agent's Na	me (if app	licable)			300	_
10 Total v	vithholding credit	(combine bo	ces 7a. 8.	and 9)											
12 13.00		(0.01110.1110.000				0	14b	Primary Withholdin	g Agent's	EIN					_
11 Tax pa	aid by withholding	agent (amou	nts not wi	ithheld)	(see instruction	ons)				50731.0	15 Chec	ck if pro-ra	ta bas	sis reporting	I
	,					0	15a	Intermediary or flow-t	hrough entit	ly's EIN, if	any 15b	Ch. 3 status	code	15c Ch. 4 status of	od
12a With	nolding agent's El	IN	12b Ch. 3	status co	de 12c Ch. 4	status code									
	98-7654321		0	)2	0	12	15d	Intermediary or flow-	through ent	tity's name	9		-1		_
12d With	nolding agent's n	ame			- 1										
Hometow	n University						15e	Intermediary or flow	-through e	ntity's Gli	IN				Т
12e With	nolding agent's G	lobal Interme	diary Iden	tification	Number (GII	IN)	15f	Country code	15g For	eign tax i	dentifica	tion numb	er, if	any	Т
12f Coun	try code 1	2g Foreign ta	xpayer id	entificat	ion number, i	if any	15h	Address (number a	nd street)						_
12h Addr	ess (number and	street)					15i	City or town, state	or province	e, country	, ZIP or	foreign po	stal	ode	_
123 Home	e Avenue														
12i City o	r town, state or p	rovince, coun	try, ZIP or	r foreign	postal code		16a Payer's name 16b Payer's TIN						_		
Towncent	er, GA 33333														
13a Recipient's name 13b Recipient's country code			16c	Payer's GIIN			16d Ch.	3 status cod	ie 16	6e Ch. 4 status co	de				
John Q. Smith UK															
13c Address (number and street)					17a	State income tax w	ithheld	17b Pa	yer's stat	te tax no.	17c	Name of state	3		
345 Home Avenue							C	x	XXXXXX	ox	GA	×			
13d City	or town, state or p	province, cou	ntry, ZIP o	r foreig	n postal code										Ī
Town cen	ter, GA 33333														
C D-i	A -4 d D		d	A -4 M									F	1042 8	

# Georgia Form 500 Preparation

Georgia 500, Page 1:							
Line 1	Enter Name and Social Security Number Enter Spouse's name and Social Security Number (if married) Leave Social Security Number blank if spouse does not have one						
Line 2 & 3	Enter Current Address information						

### Georgia Form 500 – Page 1



#### Georgia 500 Page 1

#### Line 1

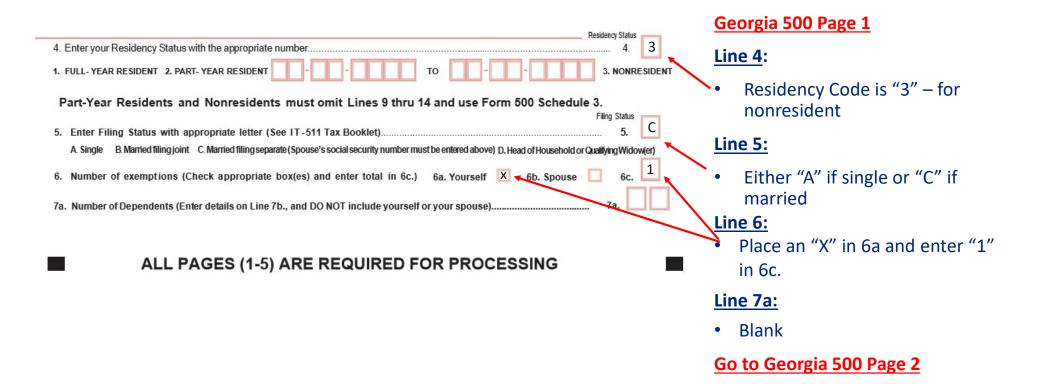
- Enter your name and social security number
- Enter spouse's name and social security number (if married) –
- Leave SS# blank if your spouse does not have a number.

#### Lines 2 and 3:

 Enter current address information. This should be an address where you can receive correspondence/notices/refund

Georgia 50	Georgia 500, Page 1:						
Line 4	Residency Code is '3' - nonresident						
Line 5	Filing Status – 'A' for single; 'C' for married						
Line 6a	Exemption for Self = 1						
Line 6b	Leave blank						
Line 6c	Total of Lines 6a & 6b [Note: Only certain countries allow exemption deductions for spouse, e.g. Canada; Mexico; South Korea; and India students. Sprintax will compute when preparing the Form 1040NR-EZ]						
Line 7a	Leave blank						

### Georgia Form 500 – Page 1 (continued)



Georgia 500, Page 2:							
Line 7b =	Leave blank						
Line 8 =	Form 1040NR-EZ, Page 1, Line 10						
Lines 9 through 13 – Leave Blank. Go to GA Form 500, Schedule 3							

# Georgia Form 500 – Page 2

Georgia Form 500 Individual Income Tax Return Georgia Department of Revenue  2018 Page  You  7b. Dependents (If you have more than 4 dependents, att	1900405929  UR SOCIAL SECURITY NUMBER  1 2 3 - 4 5 - 6 7 8 9  Itach a list of additional dependents)	Georgia Form 500 Page 2 Enter SS# at the top of page	MANA
First Name, MI.	Last Name	Line 7b:	MM3
		• Skip	
Social Security Number	Relationship to You	•	
		Go to Georgia 500 Page 2, Line 8	
First Name, MI.	Last Name		
Social Security Number	Relationship to You		
Plant Manner All	I and Manage		

#### MM3 7a and 7b are not on the new form of 2018

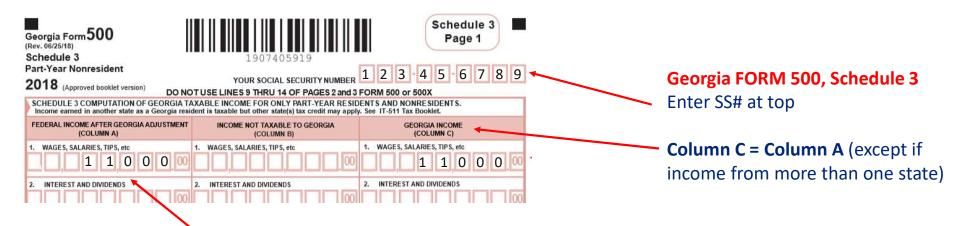
Medina, Mirian, 2/8/2019

## Georgia Form 500 – Page 2 (continued)

Georgia Form 500 Individual Income Tax Return Georgia Department of Revenue 2018 Page 2	1 2 3 4 5 6 7 8 9	
YOUR SOCIAL SECURITY NUMB	ER	Georgia 500 Page 2, Line 8:
INCOME COMPUTATIONS		• Equals Line 10, Form 1040NR-EZ –
If amount on line 8, 9, 10, 13 or 15 is negative, use the minus sign (-). Example -3,45  8. Federal adjusted gross income (From Federal Form 1040)	6,000	Adjusted Gross Income
(Do not use FEDERAL TAXABLE INCOME) If the amount on Line 8 is \$40,000 or mor W-2s you must include a copy of your Federal Form 1040 Pages 1, 2, and Schedule		• Lines 9 – 13: Skip these lines
Adjustments from Form 500 Schedule 1 (See IT-511 Tax Booklet)		7 - Lines 9 – 13. Skip these lines
Georgia adjusted gross income (Net total of Line 8 and Line 9)	- 00	Go to Georgia Form 500 Schedule 3,
b. Self. 65 or over? Blind? Total x 1,300=		page 1
Total Itemized Deductions used in computing Federal Taxable Income. If you use itemized     a. Federal Itemized Deductions (Schedule A-Form 1040)		
b. Less adjustments: (See IT-511 Tax Booklet)		
c. Georgia Total Itemized Deductions		
13. Subtract either Line 11c or Line 12c from Line 10; enter balance	<b>/</b> , , , , ,	

Georgia 500, Schedule 3:					
	Note: Column C Amounts = Column A Amounts [unless income from another state]				
Line 1 =	Form 1042-S [income code 20, box 2] + Form 1042-S [income code 19, box 2 (J-1 scholars)] + Form 1042-S [income code 18, box 2] + Form W-2 [box 1]				
Line 2 =	Leave blank				
Line 3 =	Leave blank				
Line 4 =	Form 1040NR-EZ, Page 1, Line 4 + Form 1042-S, [income code 16, box 2]				
Line 5 =	Sum of Lines 1 through 4				

### Georgia Form 500 – Schedule 3




GA 500 Schedule 3, Line 1 = Wages, Salaries, Tips, etc.

Must **add** the following amounts:

- Form 1042-S, Income code 20, Box 2 (students) +
- Form 1042-S, Income code 19, Box 2 (J-1 scholars) +
- Form 1042-S, income code 18, Box 2 +
- Form W-2 Box 1

### Georgia Form 500 – Schedule 3 (Continued)



Georgia Form 500, Schedule 3 (Continued)

Lines 2 and 3: skip

#### **Line 4 Equals:**

- Federal Form 1040NR-EZ, Line 4 (State Tax Refunds) +
- Scholarship Income (Form 1042-S, Income Code 16, Box 2)

#### **Line 5 Equals:**

Total of Lines 1 through 4

Georgia 500, Schedule 3 (continued):								
Note: Ensure that Line 5 = Form 1040NR, Page 1, Line 23 + Line 22								
Line 6 =	Form 1040NR-EZ, Page 1, Line 6 + Line 8 (note usually entered as a negative number)							
Line 7 =	Leave blank							
Line 8 = Line 5 plus or minus Line 6 & Line 7 to compute Georgia Adjusted Gross Income. Must also tie to Form 1040NR-EZ line 10								
	Note: Column C Amounts = Column A Amounts [unless income from another state]							

### Georgia Form 500 – Schedule 3 (Continued)



 NOTE: Line 8 Must Equal Federal Form 1040NR-EZ Line 10 (Adjusted Gross Income)

### Georgia Form 500, Schedule 3 (Continued)

#### **Line 6 Equals:**

- Federal Form 1040NR-EZ, Line 6 ( Treaty Exempt Income) +
- Federal Form 1040NR-EZ, Line 8 (Scholarships/Fellowships)

#### Line 7: Skip

#### **Line 8 Equals:**

Line 5 less Line 6

Georgia 500,	Georgia 500, Schedule 3 [continued]:						
Line 9	Ratio will be 100% unless income received from a state other than Georgia						
Line 10 =	Form 1040NR-EZ, Page 1, Line 11. Check 'Itemized'. [Note: India students can check 'Standard Deduction' and enter \$2,300 if the amount is greater than itemized deductions]						
Line 11a =	Georgia Form 500, Page 1, Line 6c multiplied by \$2,700 if Georgia Form 500, Page 1, Line 5 (filing status) = A or D; \$3,700 if Georgia Form 500, Page 1, Line 5 = B or C						
Line 11b =	Leave blank						
Line 11c =	Sum of Lines 11a & 11b						
Line 12 =	Line 10a + Line 11c						
Line 13 =	Line 12 multiplied by Line 9 percentage [Note: Line 13 will equal Line 12 if all income is from Georgia]						
Line 14 =	Column C, Line 8 minus Line 13						
	Go to GA 500, Page 3						

### Georgia Form 500 – Schedule 3 (Continued)

Part-Year Nonresident  2018 (Approved booklet version)  PONOTUSE LINES 9 THRU 14 OF PAGES	UMBER	1	2	3	4	5	- 6	7	8	9
SCHEDULE 3 COMPUTATION OF GEORGIA TAXABLE INCOME FOR ONLY PART-YEAR Income earned in another state as a Georgia resident is taxable but other state(s) tax credit in	R RESI	DENT	S ANI	O NO	NRES	IDEN	TS.			
9. RATIO: Divide Line 8, Column C by Line 8, Column A. Enter percentage	9.	1	0	0	0	0	Not	to ex	ceed 1	00%
10a. Itemized X o Standard Deduction (See IT-511 Tax Booklet)	10a.						1	9	0	00
Ob. Additional Standard Deduction   Self. 65 or over?   Self. 65	10b.								0	00
11a. Enter the number on Line 6c. from Form 500 or 500 C 1 multiply by \$2,700 for filing status A or D or multiply by \$3,700 for filing status 8 or C	11a.					3	7	0	0	00
11b. Enter the number on Line 7a. from Form 500 or 500X multiply by \$3,000.	11b.	H	닏	L		Ц	닖	Ц		W
11c. Add Lines 11a. and 11b. Enter total	11c.					3	7	0	0	00
12. Total Deductions and Exemptions: Add Lines 10a, 10b, and 11c	12.					3	8	9	0	00
13. Multiply Line 12 by Ratio on Line 9 and enter result	13.					3	8	9	0	00
Georgia Taxable Income: Subtract Line 13 from Line 8, Column C     Enter here and on Line 15, Page 3 of Form 500 or Form 500X.	14.	П	П		П	2	1	1	0	00

Georgia Form 500, Schedule 3 (Cont.)

<u>Line 9</u>: Ratio = 100% (except if you have income from other states)

#### Line 10 Equals:

- Federal Form 1040NR-EZ, Line 11 (Itemized Deductions)
- NOTE: INDIA Students should enter
  - \$2,300 if Single
  - \$1,500 if Married (and check Standard Deduction Box)

Line 11a Equals: \$2,700 for Box A or D, page 1, line 5 or \$3700 for Box B or C, page 1, line 5 (Filing Status)


## Georgia Form 500 – Schedule 3 (Continued)

Georgia Form 500 (Rev. 06/25/18) Schedule 3	Schedule 3 Page 1	
Part-Year Nonresident	1 2 3 4 5 6 7 8 9	Georgia Form 500, Schedule 3 (Conf
2018 (Approved booklet version) YOUR SOCIAL SECURITY N DO NOT USE LINES 9 THRU 14 OF PAGES	IUMBER	Line 11b: Skip
SCHEDULE 3 COMPUTATION OF GEORGIA TAXABLE INCOME FOR ONLY PART-YEA Income earned in another state as a Georgia resident is taxable but other state(s) tax credit		•
		Line 11c Equals: Line 11a + Line 11b
RATIO: Divide Line 8, Column C by Line 8, Column A. Enter percentage	9. 1 0 0 0 0 Not to exceed 100%	<b>Line 12 Equals:</b> Line 10 + Line 11c
10a. Itemized X of Standard Deduction (See IT-511 Tax Booklet)	10a. 1 9 0 00	/
10b. Additional Standard Deduction  Set: 65 or over? Blind? Spouse: 65 or over? Blind? Total x 1,300  11. Personal Exemption from Form 500 (See IT-511 Tax Booklet)	= 10b. 0 00	Line 13 Equals: Line 12 (except if you have income from other states)
11a. Enter the number on Line 6c. from Form 500 or 500x 1 multiply by \$2,700 for filing status A or D or multiply by \$3,700 for filing status B or C	11a. 3 7 0 0 00	Line 14 Equals: Line 8, Column C,
11b. Enter the number on Line 7a. from Form 500 or 500X multiply by \$3,000.	11b	minus Line 13 (if less than zero, ente
11c. Add Lines 11a. and 11b. Enter total	11c. 3 7 0 0 M	,
12. Total Deductions and Exemptions: Add Lines 10a, 10b, and 11c	3 8 9 0 0	zero)
13. Multiply Line 12 by Ratio on Line 9 and enter result	13. 3 8 9 0 00	
14. Georgia Taxable Income: Subtract Line 13 from Line 8, Column C Enter here and on Line 15, Page 3 of Form 500 or Form 500X	14. 2 1 1 0 0	GO TO Georgia FORM 500, PAGE 3
List the state(s) in which the income in Column B was earned and/or to which it	was reported.	
1. 2. 3. 4.		

Georgia 500, Page 3						
Line 14a - 14c =	Skip these lines					
Line 15 =	Georgia Form 500, Schedule 3, Line 14. This is your 2018 Georgia taxable income					
Line 16 =	Georgia income tax on Line 15 amount. Figure the tax using the tax tables on pages 25-27 of the Georgia income tax booklet (IT-511)					
Line 17 – 21 =	Usually not applicable and can skip					
Line 22 =	Equals Line 16					

### Georgia Form 500 – Page 3

Georgia Form 500 Individual Income Tax Return Georgia Department of Revenue 2018 Page 3 YOUR SOCIAL SECURITY NUMBER 14c. Add Lines 14a. and 14b. Enter total. 15. Georgia taxable income (Line 13 less Line 14c or Schedule 3, Line 14) 16. Tax (Use Tax Table in the IT-511 Tax Booklet)... 17. Low Income Credit 18. Other State(s) Tax Credit (Include a copy of the other state(s) return) .... 19. Credits used from IND-CR Summary Worksheet 20. Total Credits Used from Schedule 2 Georgia Tax Credits (must be filed 20. Total Credits Used (sum of Lines 17-20) cannot exceed Line 18. 



Georgia Form 500, Page 3 **Lines 14a – 14c: Skip** 

Line 15 Equals: Schedule 3, Line 14

Amount

#### **Line 16:**

- Figure tax from Georgia tax tables
- See GA Form IT-511, Pages 25-27, for tables

Line 17 - 21: Skip

Line 22 Equals: Line 16

## Georgia Form 500 – Tax Table

Filing Status

This amount should be placed on Line 16, Form 500 or Line 4, Form 500EZ

	GEORGIA INCOME TAX TABLE																							
50	Line 15, Form 500 or Line 3, Form 500EZ		Marned filing jointly or	Married	Line 15, Form 500 or Line 3, Form 500EZ		Married filing jointly or		Married	Line 15, Form 500 or Line 3, Form 500EZ			Married filing jointly or Married		Line 15, Form 500 or Line 3, Form 500EZ		Married filing jointly or Married		Married filing	Line 15, Form 500 or Line 3, Form 500EZ			Married filing jointly or	Married
At Lea	But Less st Than	Single	Head of House- hold	filing Sepa- rately	At Least	But Less Than	Single	Head of House- hold	filing Sepa- rately	At Least	But Less Than	Single	Head of House- hold	filing Sepa- rately	At Least	But Less Than	Single	Head of House- hold	Sepa- rately	At Bu Least	t Less Than	Single	Head of House- hold	filing Sepa- rately
	100	Y	¥	¥	7,00	0	¥	¥	¥	14.00	00	¥	¥	¥	21.0	00	¥	¥	¥	28,000		Y	¥	¥
\$0	100	0	0	0	7,000	7,100	233	192	293	14,000	14,100	653	583	713	21,000	21,100	1,073	1,003	1,133	28,000 2	8,100	1,493	1,423	1,553
100	200	2	1	1	7,100	7,200	239	197	299	14,100	14,200	659	589	719	21,100	21,200	1,079	1,009	1,139	28,100 2	8,200	1,499	1,429	1,559
200	300	3	2	2	7,200	7,300	245	202	305	14,200	14,300	665	595	725	21,200	21,300				28,200 2			1,435	1,565
300	400	4	3	3	7,300	7,400	251	207	311	14,300	14,400	671	601	731	21,300	21,400	1,091	1,021	1,151	28,300 2	8,400	1,511	1,441	1,571
400	500	5	4	4	7,400	7,500	257	212		14,400		677	607							28,400 2			1,447	1,577
500	600	6	5	6	7,500	7,600	263	217		14,500		683	613							28,500 2			1,453	
600	700	7	6	8	7,600	7,700	269	222	100000V201	14,600		689	619							28,600 2			1,459	
700	/ -	8	7	10	7,700	7,800	275	227		14,700		695	625							28,700 2			1,465	
800	4 10 000 000	10	8	12	7,800	7,900	281	232		14,800		701	631							28,800 2			1,471	
900		12	9	14	7,900	8,000	287	237	347	14,900		707	637	767			1,127	1,057	1,187	28,900 2	9,000	1,547	1,477	1,607
	000				8,000			15,000						<b>22,000</b> 3 22,000 22,100 1,133 1,063 1,193				29,000			1.040			
1,0		14	11	16	8,000	8,100	293	242	353			713	643										1,483	100 100 100 100 100 100 100 100 100 100
1,1		16	13	18	8,100	8,200	299	247	0.00 - 3.74 %	15,100	Control of the control	719	649							29,100 2			1,489	A CONTRACTOR OF THE PARTY OF TH
1,2	STATE OF THE PROPERTY OF THE PARTY OF THE PA	18	15	20	8,200	8,300	305	252		15,200		725	655							29,200 2			1,495	200000000000000000000000000000000000000
1,3	100 to 10	20	17	22	8,300	8,400	311	257	100 100 100 100	15,300		731	661							29,300 2			1,501	500000000000000000000000000000000000000
1,4		22	19		8,400	8,500	317	262		15,400		737	667							29,400 2			1,507	20.
1,5		24	21	200000000000000000000000000000000000000	8,500 8,600	8,600 8,700	323 329	267 272		15,500		743	673							29,500 2			1,513	100000000000000000000000000000000000000
1,6		26	23		8,700	8,800	335	277		15,600		749	679							29,600 2			1,519 1,525	
1,7	THE RESERVE TO SERVE	28 30	25 27	32 35	8.800	8,900	341	282		15,700 15,800		755	685							29,700 2 29,800 2				
1,8	TOTAL CONTRACTOR STATE OF THE PARTY OF THE P	32	29	38	8.900	9.000	347	287		CCC - 6 (-1)	1 . C. C	761 767	691 697							29,900 2				
	000	32	29	30	9.00		341	207	401	16.00	_	101	097	021	23.0		1,107	1,111	1,241	30.000	0,000	1,007	1,557	1,007
2.0		34	31	41	9.000	9,100	353	292	413	16.000		773	703	833			1 193	1.123	1 253	30,000 3	0.100	1 613	1,543	1.673
2,1	0.201	36	33		9,100	9,200	359	297	5-5-3	16,100	,	779	709							30,100 3			1.549	
2.2		38	35		9.200	9,300	365	302		16,200	A STATE OF THE STA	785	715							30,200 3			1.555	A 1975 CO. CO.
2.3		41	37	50	9,300	9,400	371	307	(4.24-34.20)	16,300	The second secon	791	721							30,300 3			1,561	C. 100 C.
2.4		44	39	1000000	9,400	9.500	377	312		16,400		797	727							30,400 3			1.567	
2.5		47	41		9,500	9,600	383	317	THE PARTY OF	16,500	<ul> <li>SACTOR AND POSTS</li> </ul>	803	733							30,500 3			1,573	100000000000000000000000000000000000000
2.6		50	43	2573	9.600	9.700	389	322		16,600		809	739							30,600 3			717	
2,7		53	45		9,700	9,800	395	327	100	16,700		815	745	875	23,700	23,800	1,235	1,165	1,295	30,700 3	0,800	1,655	1,585	1,715

#### Georgia 500, Page 3 (Continued)

	Income Statement Details Complete with information from each Form W-2 received
Line 1 =	Mark the W-2s box
Line 2 =	Employer's EIN – Form W-2, Box b
Line 3 =	Employer's State ID – Form W-2, Box 15
Line 4 =	Georgia Wages – Form W-2, Box 16
Line 5 =	GA Tax Withheld – Form W-2, Box 17

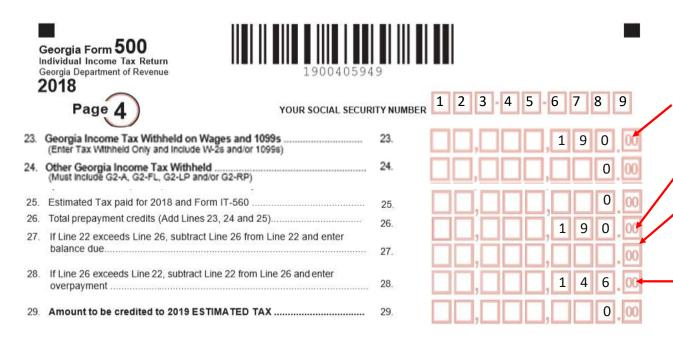
Go to Georgia to GA 500, Page 4

# Georgia Form 500 – Page 3 (Continued)

Georgia Form 500 Individual Income Tax Return Georgia Department of Revenue 2018 Page 3	1900405939  YOUR SOCIAL SECURITY NUMBER		Georgia 500, Page 3 (continued) • Enter SS# Income Statement Details:				
		ster income from W-2s, 1099s, and G2-As on Line 4 from Form G2-RP Line 12 or 13; Form G2-LP Line	Complete with information from each Form W-2 received				
(INCOME STATEMENT A)	(INCOME STATEMENT B)	(INCOME STATEMENT C)	line 1 - Mark W-2s hov				
1. WITHHOLDING TYPE:  W-2 G2-A G2-LP  1099 G2-FL G2-RP  2. EMPLOYER/PAYER FEDERAL  ID NUMBER (FEIN) SSN  3. EMPLOYER/PAYER STATE WITHHOLDING ID  4. GA WAGES / INCOME	1. WITHHOLDING TYPE:  W-2 G2-A G2-LP 1099 G2-FL G2-RP  2. EMPLOYER/PAYER FEDERAL ID NUMBER (FEIN)  3. EMPLOYER/PAYER STATE WITHHOLDING II  4. GA WAGES / INCOME  5. GA TAX WITHHELD	1. WITHHOLDING TYPE:  W-2 G2-A G2-LP 1099 G2-FL G2-RP  2. EMPLOYER/DAYER FEDERAL ID NUMBER (FEIN) SSN  4. GA WAGES / INCOME  00  5. GA TAX WITHHELD	Line 1 – Mark W-2s box Line 2 – Employer's EIN – Form W-  2,Box b Line 3 – Employer's State ID – Form W-  2, Box 15 Line 4 – Georgia Wages – Form W-2,  Box 16 Line 5 – Georgia Tax Withheld Form V-  2 Box 17				
	<u>"                                    </u>		GO TO Georgia FORM 500, PAGE 4				

Georgia 500, Page 4								
Line 23 =	Form W-2, Box 17 + Form 1042-S, Box 21 if Georgia tax withholding							
Line 24	Usually not applicable and can skip							
Line 25 =	Skip							
Line 26 =	Equals Line 23 (page 3)							
Line 27 =	If Line 22 (from page 3) exceeds Line 26 enter the difference here – there is a tax balance due, or							
Line 28 =	If Line 26 exceeds Line 22 enter the difference here – there is a tax refund							
Line 29 – 38 =	Skip							
Go to GA 500, Page 5								

#### Georgia Form 500 – Page 4 (continued)



Georgia 500, Page 4 (Continued) **Line 23:** 

 Enter amount from Federal Form W-2 Box 17 (state tax withholding)

Line 24-25: **Skip** 

**Line 26:** Equals Line 23 (page 3)

Line 27: If Line 22 (from Page 3) exceeds Line 26 enter the difference here – there is a tax balance due, or

Line 28: If Line 26 exceeds Line 22 enter the difference here - there is a tax refund

Lines 29 - 38: Skip

GO TO Georgia FORM 500, PAGE 5

## Georgia Form 500 – Page 5 (Continued)

If you owe tax, complete:		
Line 40	Form 525-TV Payment Voucher and include with your return	
	***Mail the return and payment voucher with payment to the address indicated on the Form 500. Disregard the address listed on the Form 525-TV as this is for electronic filing only***	

# Georgia Form 500 – Page 5 (Continued)

If receiving an income tax refund, complete:		
Line 41a	To receive the refund by direct deposit to your checking or savings account (U.S. account only)	
	***If direct deposit information is not entered, a check will be mailed to the address entered on Page 1***	

# Georgia Form 500 – Page 5

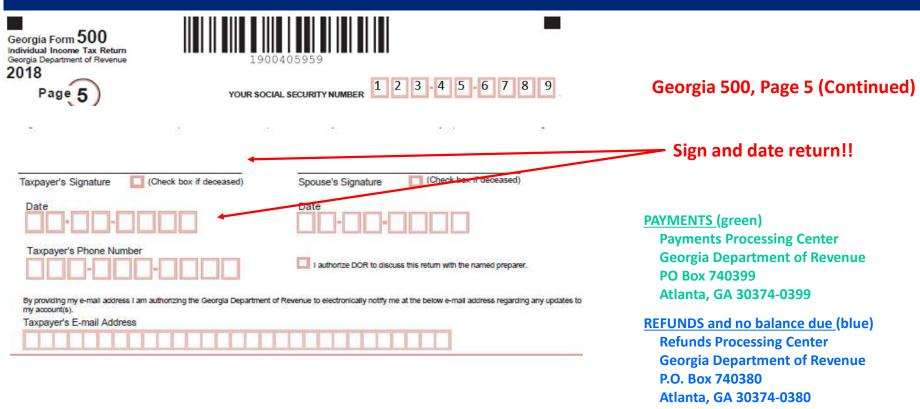
and belief, it is true, correct, and complete. If prepared by a person other than the taxpayer(s), this declaration is based on all information of which the preparer has knowledged. Georgia Public Revenue Code Section 48-2-31 stipulates that taxes shall be paid in lawful money of the United States, free of any expense to the State of Georgia.

Georgia Form 500 Individual Income Tax Return Georgia Department of Revenue  2018  Page 5  YOUR SOCIAL SECURITY NUMBER  1 2 3 4 5 6 7 8 9	Georgia 500, Page 5 • Enter SS#
39. Form 500 UET (Estimated tax penalty) 500 UET exception attached 39.  40. (If you owe) Add Lines 27, 30 thru 39 MAKE CHECK PAYABLE TO GEORGIA DEPARTMENT OF REVENUE. 40.  Amount Due Mail To: GEORGIA DEPARTMENT OF REVENUE PROCESSING CENTER, PO BOX 740399 ATLANTA, GA 30374-0399	Lines 39: Skip Line 40: If tax balance due, enter amount from Line 27 – Enclose Form 525 – TV with tax return. Mail to address in Green Box
41. (If you are due a refund) Subtract the sum of Lines 29 thru 39 from Line 28 THIS IS YOUR REFUND	Line 41: If tax refund due, enter amount from Line 28. Mail to address in Blue box.

Input U.S. Bank account information

to receive refund faster

#### Georgia Form 500 – Page 5



#### Georgia Form 500

- Do not use staples or paper clips on your check, W-2's, 1042S's or tax return!
- Enclose all documents with return in envelope to correct address!
- Make copies of all forms for your records!
- Enclose all documents with return in envelope to correct address!

#### Include the following with your return

- Georgia Form 500
  - ✓ Include Form W-2, Copy 2
  - ✓ Include Form 1042-S, Copy D
- Forms 1040NR-EZ or 1040NR
  - ✓ Include Form W-2, Copy B
  - ✓ Include Form 1042-S, Copy C
  - ✓ Form 8843 if applicable

Keep Form W-2, Copy C and 1042-S, Copy B as well as a copy of your Form 1040NR and Georgia Form 500 for your records!

Reminder: You are not able to e-file your returns!!

#### Forms and Publications On-line

All US federal tax forms and publications can be found on the IRS

**List All Current Forms & Instructions** 

**Browse by Topic** 

website at: www.irs.gov

Other Options

Read eBooks

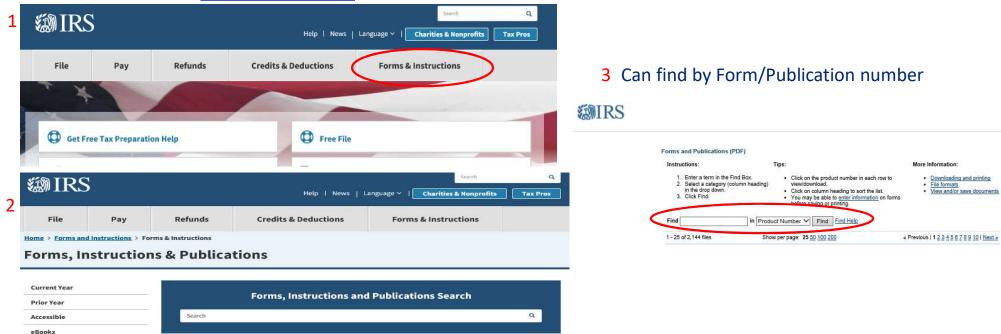
· Accessible versions for people with disabilities

are forme instructions & publications

**Browser Friendly** 

Order Forms and Pubs

Post Release Changes to Forms



#### Forms and Publications On-line

The Georgia Form 500 can be found on the Georgia Department of Revenue website at: https://dor.georgia.gov/years-individual-income-tax-forms

Select Income Tax Forms & Instructions IT-511 Individual Income Tax

**Booklet** 



### **Special US Tax Topics – US Tax Residency**

- Marriage to a US Tax Resident
   Internal Revenue Service Publication 519, page 9
- Dual Status Alien
   Internal Revenue Service Publication 519, page 32
- Resident alien with treaty benefits
   Internal Revenue Service Publication 519, page 47 48

# **Special US Tax Topics – Claiming Dependents**

- Canada
- Mexico
- South Korea
- India students

See Internal Revenue Service Publication 519, page 27 & 28

Questions? Nonresident.tax@emory.edu

Please include your Emory ID number in all correspondence